Driving the United States' Economy

Annual Contribution of the United States' New-Car Dealers

Numbers reflect annual economic activity during 2022.





16,773 **DEALERSHIPS** (new car)



2,265,293

TOTAL JOBS

(created by dealerships)

Includes 1,069,633 direct jobs and 1,195,660 indirect and induced jobs.



EMPLOYEES

(average per dealership)



TOTAL SALES

(all dealerships)



\$88,790

Average Annual **Earnings**

State and Federal Income Taxes Paid

Includes income taxes paid for direct, indirect and induced jobs.



110.2B

STATE SALES TAX PAID

Source: Center for Automotive Research, NADA, S&P Global, Taxfoundation.org, U.S. Bureau of Labor Statistics, U.S. Census Bureau



Driving Idaho's Economy

Annual Contribution of Idaho's New-Car Dealers

Numbers reflect annual economic activity during 2022.





102 DEALERSHIPS (new car)



12,547

TOTAL JOBS

(created by dealerships)

Includes 6,390 direct jobs and 6,158 indirect and induced jobs.



63

EMPLOYEES

(average per dealership)



\$5.7B TOTAL SALES

(all dealerships)

Source: Center for Automotive Research, NADA, S&P Global, Taxfoundation.org, U.S. Bureau of Labor Statistics, U.S. Census Bureau



\$512M PAYROLL

\$80,093

Average Annual Earnings \$147M

State and Federal Income Taxes Paid

Includes income taxes paid for direct, indirect and induced jobs.



0.5% REGISTRATIONS

Idaho's Share of Total
U.S. New-Vehicle Registrations

\$343M

STATE SALES
TAX PAID



Driving Idaho's Economy

Annual Contribution of Idaho's Class 4-8 New-Truck Dealers

Numbers reflect annual economic activity during 2022.



Class 4 14,001 to 16,000 lbs.



Class 5 16,001 to 19,500 lbs.



Class 6 19,501 to 26,000 lbs.



Class 7 26.001 to 33.000 lbs.



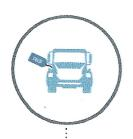
Class 8 33,001+ lbs.

24
TOTAL NEW-TRUCK
DEALERSHIPS



DEALERSHIP EMPLOYEES

1,441



\$1.3B
TOTAL SALES



\$90M PAYROLL



2,854
ANNUAL
REGISTRATIONS
(Class 4-8 new trucks)

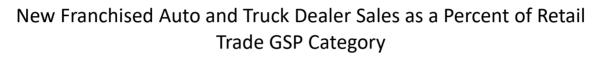


Franchise Dealers
Gross Sales
\$7 bn

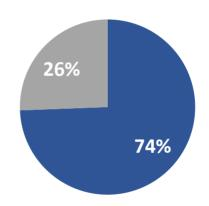
In total sales for 2022

Franchise Dealers Sales account for

6% of Gross
State Product



- New Franchised Auto and Truck Dealer Sales
- Retail Trade GSP Minus New Franchised Auto and Truck Dealer Sales



Auto Dealer Payroll and Multiplier Effect

\$602 Mil \$999 Mil ■ Total Payroll Mul The total payroll for Auto Dealers in 2022 was \$602 million. Using the multiplier calculted by EMSI for 2020, the total payroll mulitplier effect is \$999 million, with \$397 million added by the multiplier.

Multiplier Effect (1.66x)

